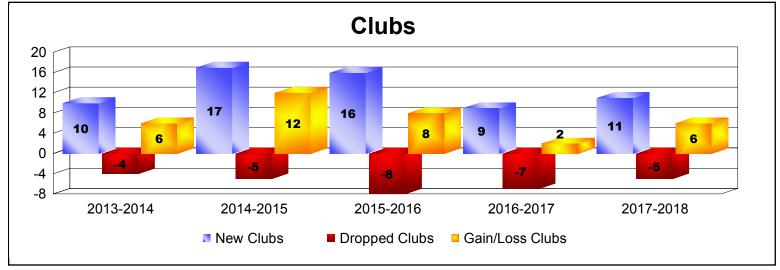
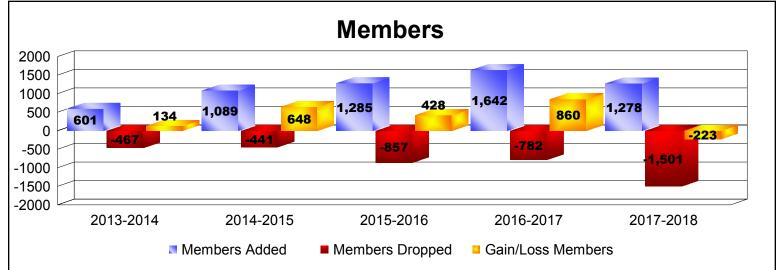
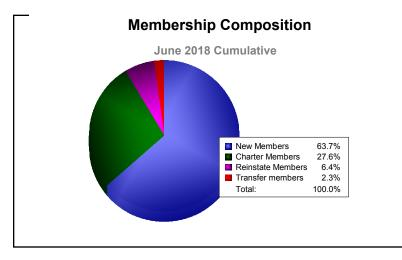
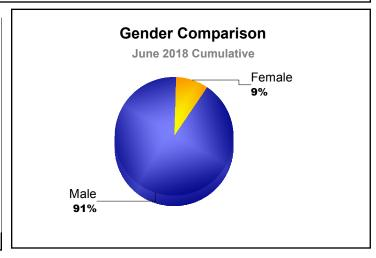
District 324A4 As of June 2018 Cumulative

Year	New Clubs	Dropped Clubs	Gain/ Loss Clubs	New Members	Charter Members	Reinstate Members	Transfer Members	Total Member Added	Total Members Dropped	Gain/ Loss Members
2013-2014	10	-4	6	328	250	22	1	601	-467	134
2014-2015	17	-5	12	643	401	38	7	1089	-441	648
2015-2016	16	-8	8	793	475	15	2	1285	-857	428
2016-2017	9	-7	2	1282	257	88	15	1642	-782	860
2017-2018	11	-5	6	814	353	82	29	1278	-1501	-223
Average	13	-6	7	772	347	49	11	1179	-810	369









MBR0065 Page 1 of 1 8/27/2018 9:24:10AM